90 Series consoles ship disassembled for easy installation. Each model design is product specific to achieve the best possible fit.

Chassis components are made of 19mm and 32mm MDF to provide strength and durability with minimal acoustical influence.


Open chassis design defeats thermal buildup and permits easy cable access. Enclosed utility area behind meter-bridge separates, conceals, and protects vital gear and cabling.

Detachable lids mounted on adjustable hinges and full-length back access panel provide easy access to utility areas. Multiple cable grommets in back main platform provide convenient cabling access.

Producers desk inserts provide additional workspace and flexibility to accommodate different configurations.

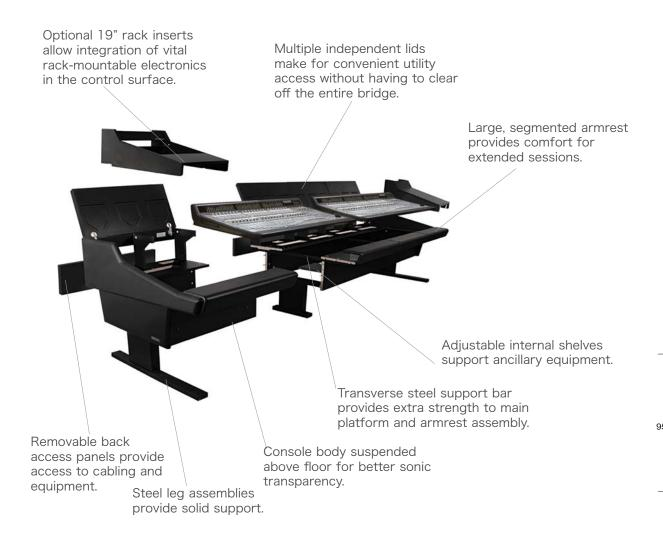
Patented modular expandability allows 90 Series chassis to be configured in width from 7.5' (228.6cm) to 19.6' (598.4cm) in 29.2" (74.2cm) segments.

*Free shipping on orders delivered within the continental United States.



90 NC24

FEATURES AND TECHNICAL SPECIFICATIONS







90 Series Mainframe

単位:mm

70 NC24

FEATURES AND TECHNICAL SPECIFICATIONS

70 Series consoles are shipped disassembled for easy installation. Each model design is product specific to achieve the best possible fit. Chassis components are made of 19mm MDF to provide strength and durability with minimal acoustical influence. Open Chassis design defeats thermal buildup and permits easy cable access. Enclosed utility area behind meter-bridge separates, conceals, and protects vital gear and cabling. Detachable lids mounted on adjustable hinges and full-length back access panel provide easy access to utility areas. Multiple cable grommets in back main platform provide convenient cabling access. *Free shipping within the continental United States.

Dual lid design allows access to utility areas without having to clear entire bridge.

Most models offer on-board rack space to put crucial outboard gear at your fingertips.



Argosy quality in a smaller, non-expandable format.

Removable back access panel provide access to cabling and equipment.

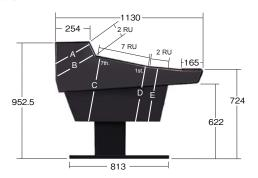
Enclosed utility area behind meterbridge separates and conceals cabling.

One piece, full length, padded armrest provides comfort for extended hours of use.


Steel leg assemblies.

Open chassis design defeats thermal buildup and permits easy cabling access.

単位:mm



_A	В	С	D	E
267	292	450	393	381









50 Series consoles ship disassembled for easy installation. Each model design is product specific to achieve the best possible fit. Chassis components are made of 19mm MDF to provide strength and durability with minimal acoustical influence. Open Chassis design defeats thermal buildup and permits easy cable access. Enclosed utility area behind meter-bridge separates, conceals, and protects vital gear and cabling. Detachable lid mounted on adjustable hinges and full-length back access panel provide easy access to utility areas. Multiple cable grommets in back main platform provide convenient cabling access. *Free shipping within the continental United States.